

STATE PROFILES

SY 2020-2021



NATIONAL NETWORK



Our Reach

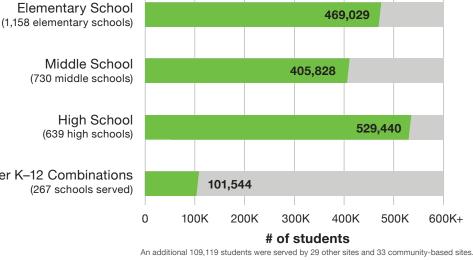


The map reflects CIS programming for the 2020-2021 school year which includes 117 organizations (including state offices and licensed partners) in 26 states and the District of Columbia. Data from Colorado and North Dakota is not reported on individual profiles due to small sample size.

469,029 405.828 529,440

Students Served by School Type

Other K-12 Combinations (267 schools served)



Our Students

1,614,960

total students served

1,468,578

students receiving whole-school supports*

146,382

case-managed students

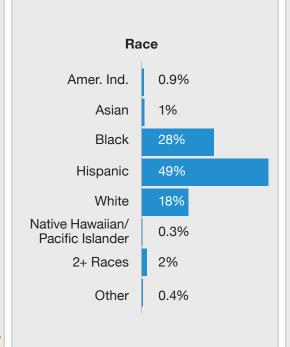
82%

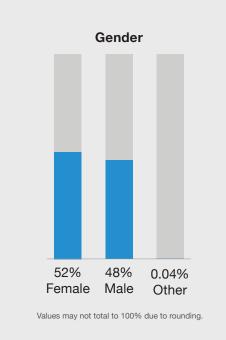
of case-managed students qualified for free or reduced-price lunch (FRPL)

*Students receiving whole-school supports are a subset of the total students served.



Case-managed student outcomes







improved attendance



improved behavior



improved academics



were promoted (K-11)



graduated or received GED (grade 12)



school

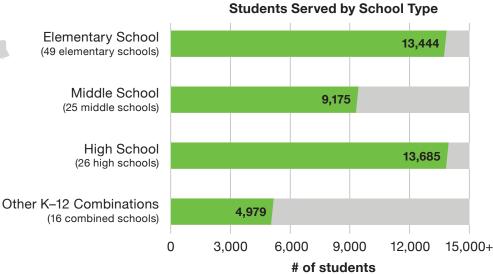
LICENSED PARTNERS



Our Reach



The map reflects 4 licensed partners served during the 2020-2021 school year. Colorado and North Dakota's state profile data is not reported due to small sample size.



Our Students

41,283

total students served

37,615

students receiving whole-school supports*

3,668

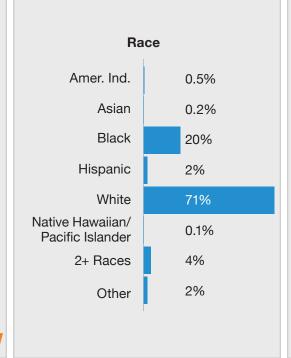
case-managed students

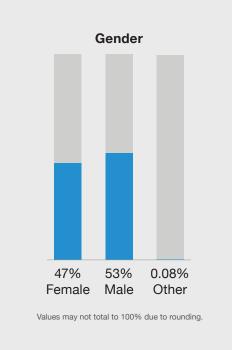
94%

of case-managed students qualified for free or reduced-price lunch (FRPL)

*Students receiving whole-school supports are a subset of the total students served.











improved attendance



improved behavior



improved academics



were promoted (K-11)



graduated or received GED (grade 12)

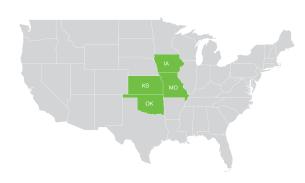


school

CIS OF MID-AMERICA

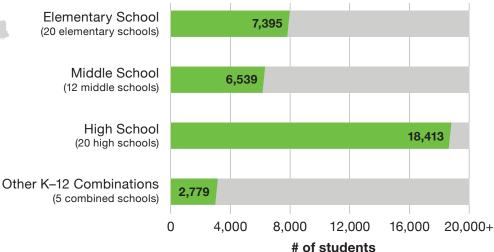


Our Reach



This map reflects one CIS organization serving students in four states during the 2020-2021 school year.

Students Served by School Type



Our Students

35,126

total students served

31,786

students receiving whole-school supports*

3,340

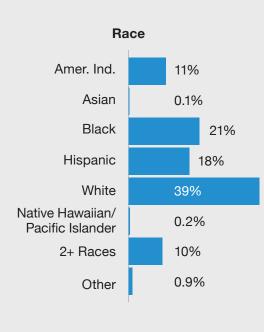
case-managed students

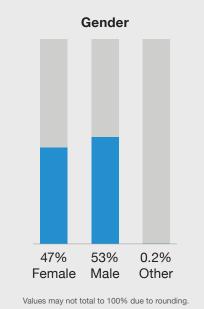
94%

of case-managed students qualified for free or reduced-price lunch (FRPL)

*Students receiving whole-school supports are a subset of the total students served.









improved attendance



improved behavior



improved academics



were promoted (K-11)



graduated or received GED (grade 12)



school

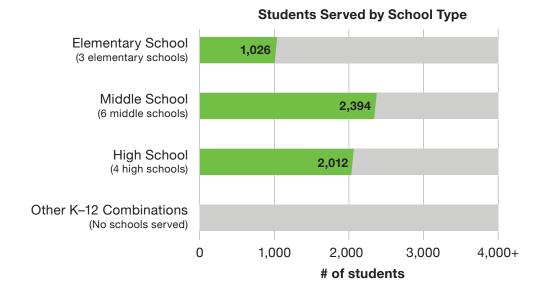
CALIFORNIA



Our Reach

Students served by one CIS organization in this state.





Our Students

5,432

total students served

4,711

students receiving whole-school supports*

721

case-managed students

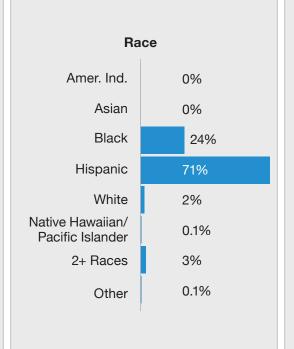
95%

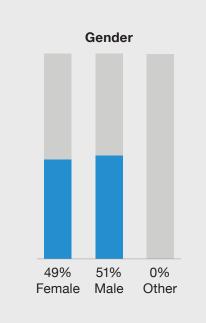
of case-managed students qualified for free or reduced-price lunch (FRPL)

*Students receiving whole-school supports are a subset of the total students served.



Case-managed student outcomes







93% improved attendance



N/A improved behavior



82% improved academics



95% were promoted (K–11)



98% graduated or received GED (grade 12)



>99% stayed in school

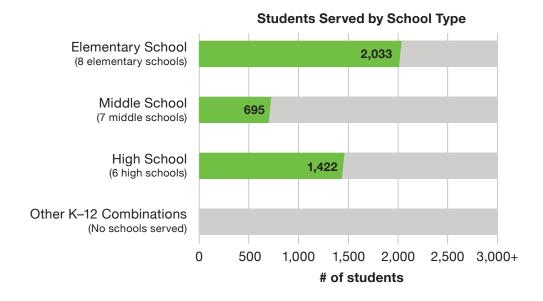
DELAWARE



Our Reach

Students served by one CIS organization in this state.





Our Students

4,150 total students served

3,439

students receiving whole-school supports*

711

case-managed students

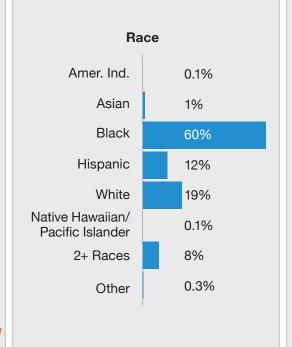
94%

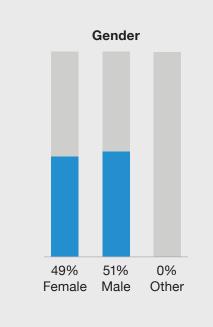
of case-managed students qualified for free or reduced-price lunch (FRPL)

*Students receiving whole-school supports are a subset of the total students served.



Case-managed student outcomes







81% improved attendance



98% improved behavior



83% improved academics



81% were promoted (K–11)



80% graduated or received GED (grade 12)



98% stayed in school

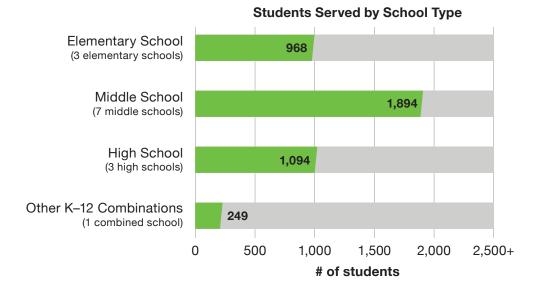
DISTRICT OF COLUMBIA



Our Reach

Students served by one CIS organization in Washington, D.C.





Our Students

4,205 total students served

3,944

students receiving whole-school supports*

261

case-managed students

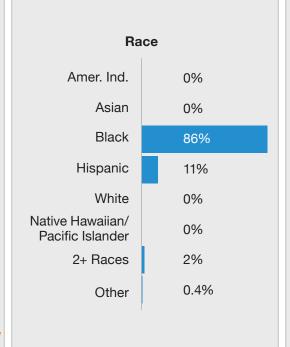
99%

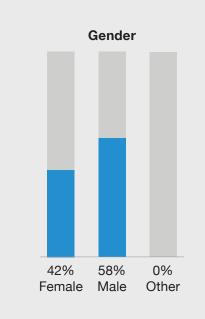
of case-managed students qualified for free or reduced-price lunch (FRPL)

*Students receiving whole-school supports are a subset of the total students served.



Case-managed student outcomes







61% improved attendance



100% improved behavior



83% improved academics



97% were promoted (K–11)



100% graduated or received GED (grade 12)



100% stayed in school

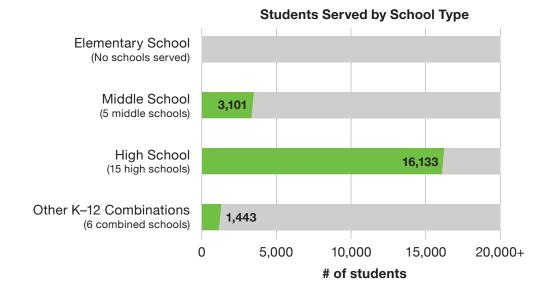
FLORIDA



Our Reach

Students served by three CIS organizations in this state.





Our Students

20,677 total students served

18,910

students receiving whole-school supports*

1,767

case-managed students

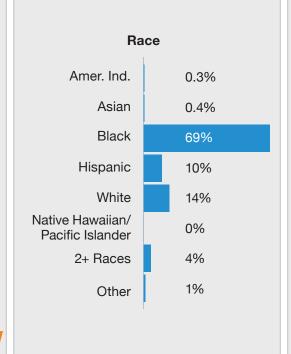
94%

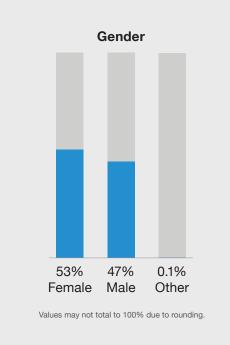
of case-managed students qualified for free or reduced-price lunch (FRPL)

*Students receiving whole-school supports are a subset of the total students served.



Case-managed student outcomes







67% improved

attendance



93% improved behavior



76% improved academics



92% were promoted (K–11)



95% graduated or received GED (grade 12)



99% stayed ir school

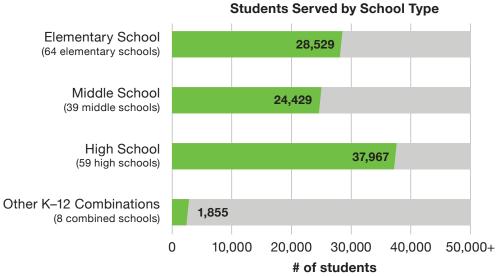
GEORGIA



Our Reach

Students served by 18 CIS organizations in this state.





An additional 227 students were served at four community-based sites.

Our Students

93,007

total students served

87,518

students receiving whole-school supports*

5,489

case-managed students

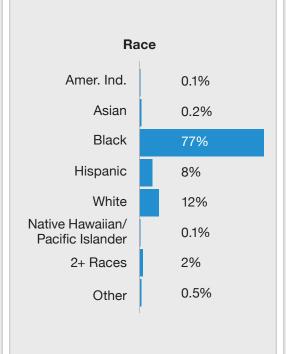
95%

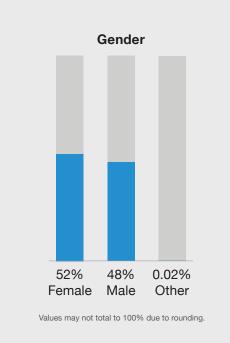
of case-managed students qualified for free or reduced-price lunch (FRPL)

*Students receiving whole-school supports are a subset of the total students served.



Case-managed student outcomes





56% improved attendance



88% improved behavior



71% improved academics



92% were promoted (K–11)



88% graduated or received GED (grade 12)



98% stayed in school

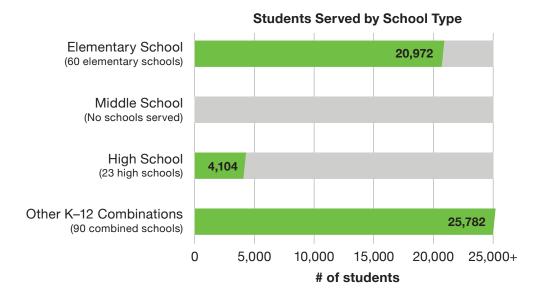
ILLINOIS



Our Reach

Students served by one CIS organization in this state.





Our Students

50,858

total students served

50,052

students receiving whole-school supports*

806

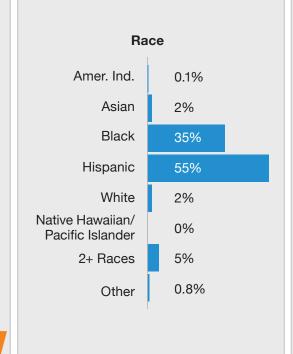
case-managed students

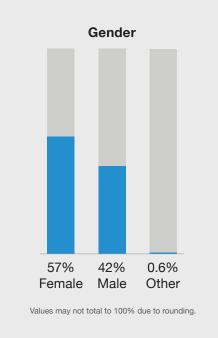
95%

of case-managed students qualified for free or reduced-price lunch (FRPL)

*Students receiving whole-school supports are a subset of the total students served.









improved attendance



improved behavior



improved academics



were promoted (K-11)



graduated or received GED (grade 12)




stayed in school

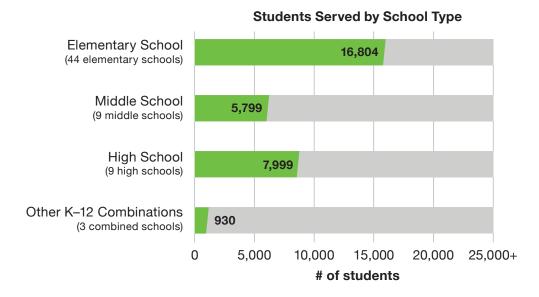
INDIANA



Our Reach

Students served by four CIS organizations in this state.





Our Students

31,532 total students served

29,383

students receiving whole-school supports*

2,149

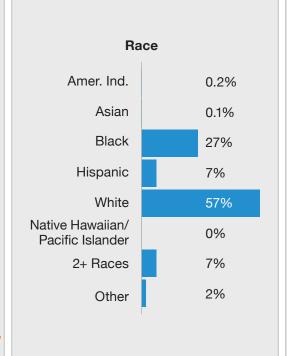
case-managed students

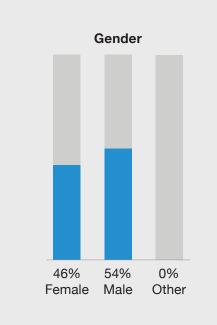
87%

of case-managed students qualified for free or reduced-price lunch (FRPL)

*Students receiving whole-school supports are a subset of the total students served.









78% improved attendance



93% improved behavior



82% improved academics



>99% were promoted (K–11)



90% graduated or received GED (grade 12)

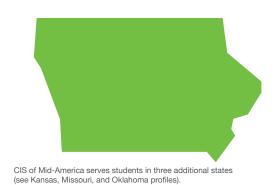


>99% stayed in school

IOWA



Our Reach



Students Served by School Type Elementary School (No schools served) Middle School 959 (2 middle schools) High School (No schools served) Other K-12 Combinations (No schools served) 0 200 400 600 800 1,000+# of students

Our Students

959

total students served

836

students receiving whole-school supports*

123

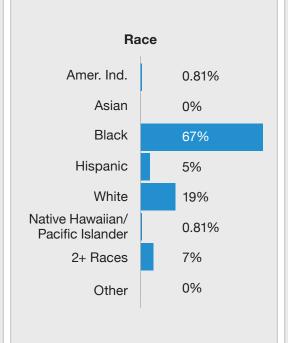
case-managed students

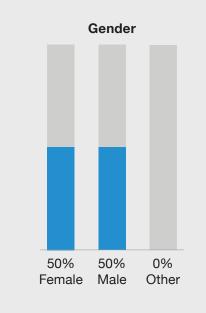
100%

of case-managed students qualified for free or reduced-price lunch (FRPL)

*Students receiving whole-school supports are a subset of the total students served.









67% improved attendance



87% improved behavior



82% improved academics



>99% were promoted (K–11)



N/A graduated or received GED (grade 12)



100% stayed in school

KANSAS



Our Reach

Students served by one CIS organization in this state.



One CIS organization is present in Kansas. CIS of Mid-America serves students in three additional states (see lowa, Missouri, and Oklahoma profiles).

Students Served by School Type **Elementary School** 3,967 (11 elementary schools) Middle School 3,647 (7 middle schools) High School 15,961 (15 high schools) Other K-12 Combinations 1,078 (2 combined schools) 0 5,000 10.000 15,000 20,000+

Our Students

24,653

total students served

22,649

students receiving whole-school supports*

2,004

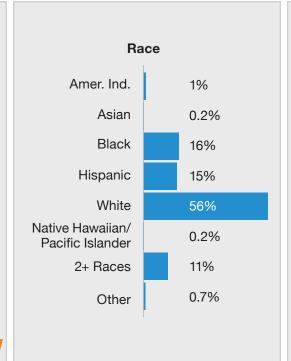
case-managed students

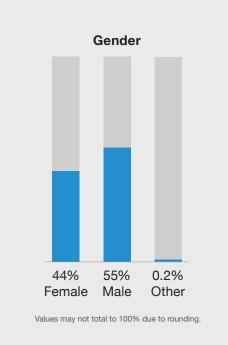
91%

of case-managed students qualified for free or reduced-price lunch (FRPL)

*Students receiving whole-school supports are a subset of the total students served.







of students

Case-managed student outcomes



improved attendance



improved behavior



improved academics



were promoted (K-11)



graduated or received GED (grade 12)



school

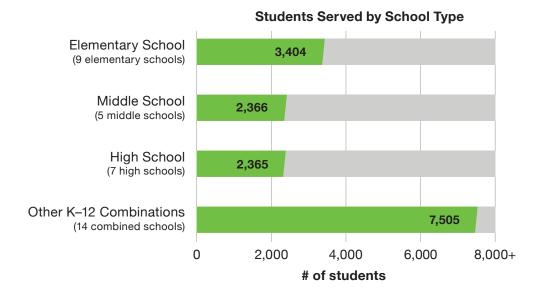
LOUISIANA



Our Reach

Students served by one CIS organization and one licensed partner in this state.





Our Students

15,640

total students served

13,509

students receiving whole-school supports*

2,131

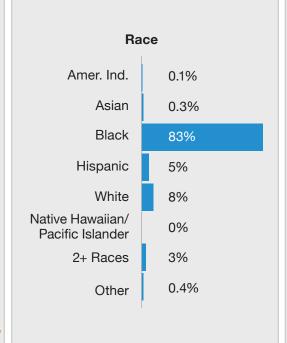
case-managed students

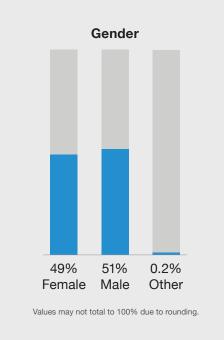
97%

of case-managed students qualified for free or reduced-price lunch (FRPL)

*Students receiving whole-school supports are a subset of the total students served.









79% improved attendance



88% improved behavior



82% improved academics



94% were promoted (K–11)



93% graduated or received GED (grade 12)



99% stayed in school

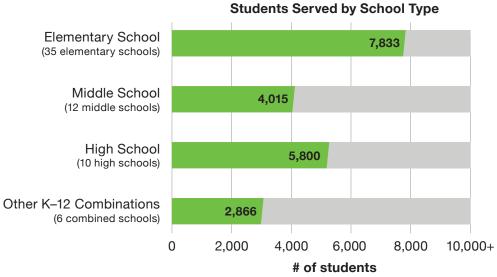
MICHIGAN



Our Reach

Students served by three CIS organizations in this state.





An additional 61 students were served by three community-based sites.

Our Students

20,575 total students served

19,103

students receiving whole-school supports*

1,472

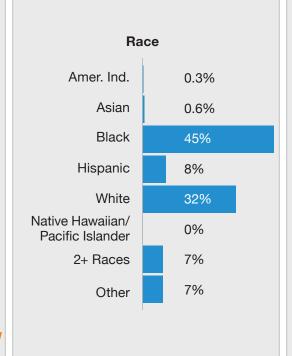
case-managed students

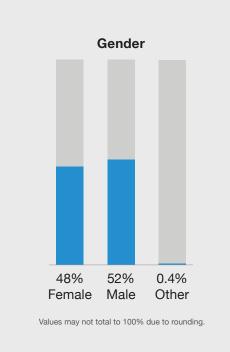
93%

of case-managed students qualified for free or reduced-price lunch (FRPL)

*Students receiving whole-school supports are a subset of the total students served.









12% improved attendance



96% improved behavior



76% improved academics



84% were promoted (K–11)



81% graduated or received GED (grade 12)



>99% stayed in school

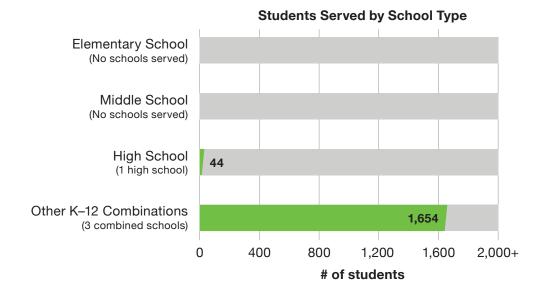
MINNESOTA



Our Reach

Students served by one CIS organization in this state.





Our Students

1,698

total students served

1,538

students receiving whole-school supports*

160

case-managed students

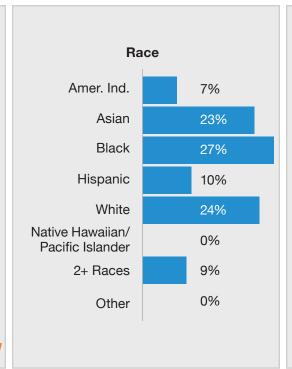
93%

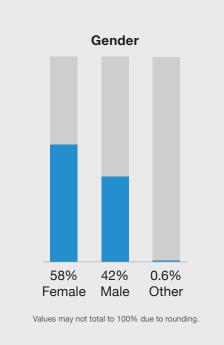
of case-managed students qualified for free or reduced-price lunch (FRPL)

*Students receiving whole-school supports are a subset of the total students served.



Case-managed student outcomes







100% improved attendance



improved behavior

**Fewer than 10 students with a goal in this area.



97% improved academics



95% were promoted (K–11)



95% graduated or received GED (grade 12)



99% stayed in school

MISSOURI



Our Reach



Students Served by School Type Elementary School 1,348 (3 elementary schools) Middle School 870 (1 middle school) High School 1,115 (3 high schools) Other K-12 Combinations 946 (2 combined schools) 0 500 1,000 1,500 2,000+# of students

Our Students

4,279 total students served

3,814

students receiving whole-school supports*

465

case-managed students

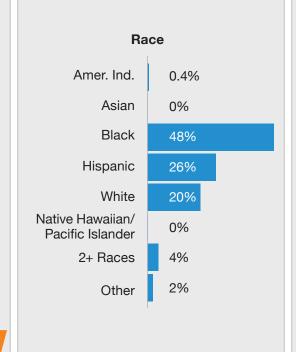
97%

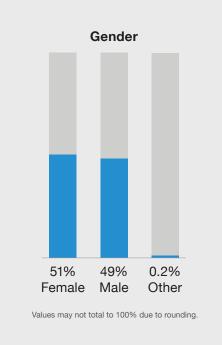
of case-managed students qualified for free or reduced-price lunch (FRPL)

*Students receiving whole-school supports are a subset of the total students served.

Our Results

Case-managed student outcomes







82% improved attendance



93% improved behavior



85% improved academics



96% were promoted (K–11)



85% graduated or received GED (grade 12)



>99% stayed in school

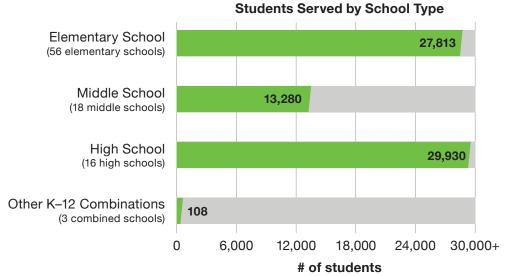
NEVADA



Our Reach

Students served by one CIS organization in this state.





An additional 17 students were served by one community-based site and one college.

Our Students

71,148 total students served

67,483

students receiving whole-school supports*

3,665

case-managed students

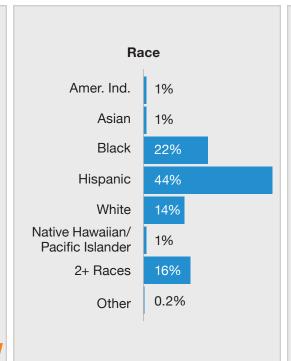
92%

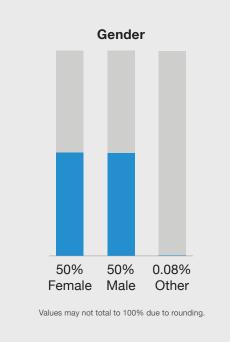
of case-managed students qualified for free or reduced-price lunch (FRPL)

*Students receiving whole-school supports are a subset of the total students served.

Our Results

Case-managed student outcomes







82% improved attendance



77% improved behavior



70% improved academics



96% were promoted (K–11)



91% graduated or received GED (grade 12)



99% stayed in school

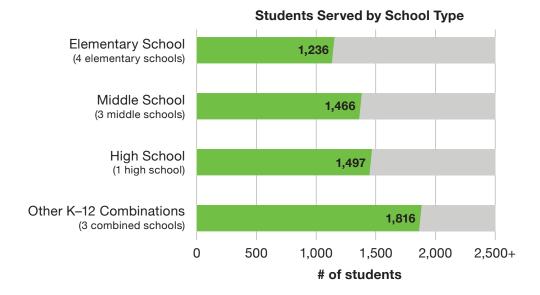
NEW MEXICO



Our Reach

Students served by one CIS organization in this state.





Our Students

6,015

total students served

5,610

students receiving whole-school supports*

405

case-managed students

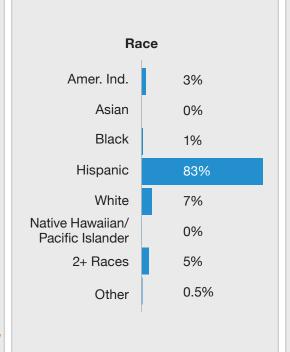
99%

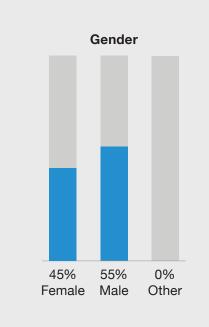
of case-managed students qualified for free or reduced-price lunch (FRPL)

*Students receiving whole-school supports are a subset of the total students served.



Case-managed student outcomes







79% improved attendance



improved behavior

**Fewer than 10 students with a goal in this area.



54% improved academics



98% were promoted (K–11)



95% graduated or received GED (grade 12)



>99% stayed in school

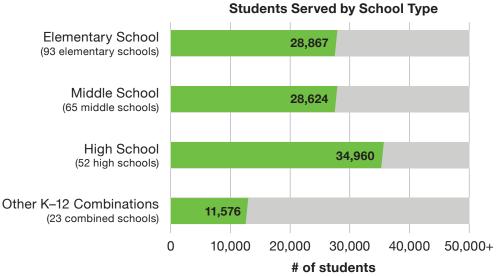
NORTH CAROLINA



Our Reach

Students served by 20 CIS organizations in this state.





An additional 417 students were served by eight community-based sites.

Our Students

104,444

total students served

96,425

students receiving whole-school supports*

8,019

case-managed students

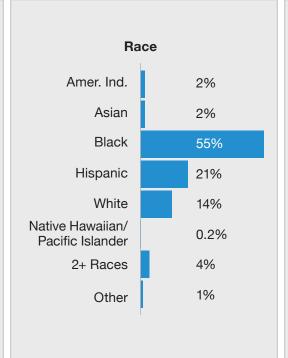
91%

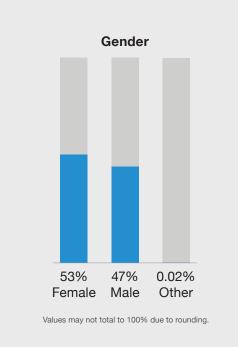
of case-managed students qualified for free or reduced-price lunch (FRPL)

*Students receiving whole-school supports are a subset of the total students served.



Case-managed student outcomes







improved attendance



improved behavior



improved academics



were promoted (K-11)



graduated or received GED (grade 12)



school

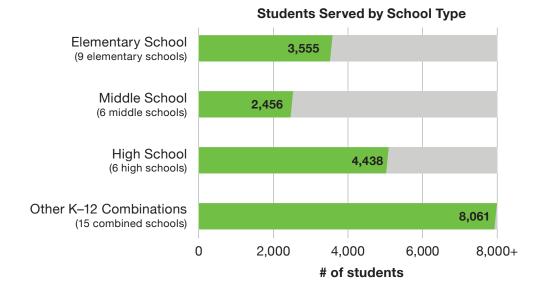
OHIO



Our Reach

Students served by one CIS organization in this state.





Our Students

18,510

total students served

17,144

students receiving whole-school supports*

1,366

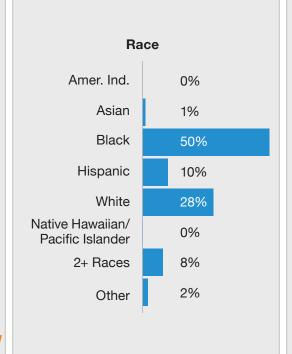
case-managed students

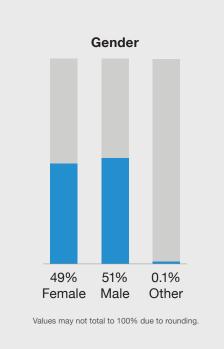
91%

of case-managed students qualified for free or reduced-price lunch (FRPL)

*Students receiving whole-school supports are a subset of the total students served.











improved attendance



improved behavior



improved academics



were promoted (K-11)



graduated or received GED (grade 12)




stayed in school

OKLAHOMA



Our Reach



Students Served by School Type Elementary School 2,080 (6 elementary schools) Middle School 1,063 (2 middle schools) High School 1,337 (2 high schools) Other K-12 Combinations 755 (1 combined school) 0 500 1,000 1,500 2,000 2,500+

Our Students

5,235

total students served

states (see Iowa, Kansas, and Missouri profiles).

4,487

students receiving whole-school supports*

748

case-managed students

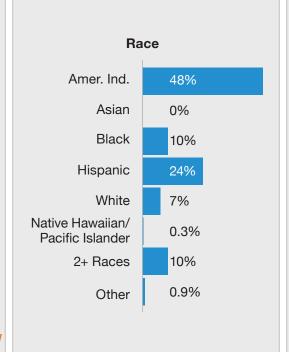
98%

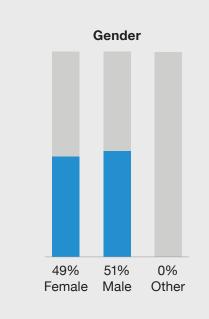
of case-managed students qualified for free or reduced-price lunch (FRPL)

*Students receiving whole-school supports are a subset of the total students served.



Case-managed student outcomes





of students



92% improved attendance



87% improved behavior



89% improved academics



97% were promoted (K–11)



86% graduated or received GED (grade 12)




98% stayed in school

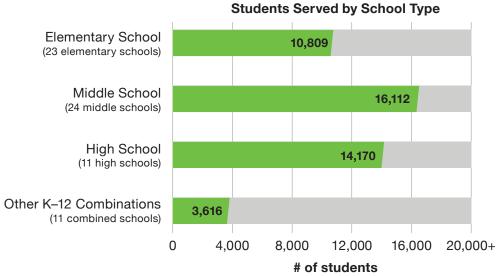
PENNSYLVANIA



Our Reach

Students served by three CIS organizations in this state.





An additional 18 students were served by one community-based site.

Our Students

44,725 total students served

43,187

students receiving whole-school supports*

1.538

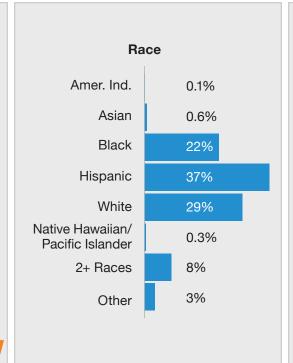
case-managed students

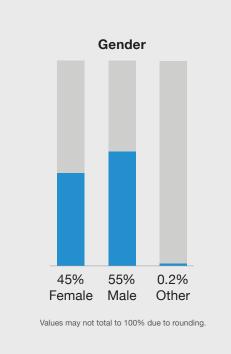
87%

of case-managed students qualified for free or reduced-price lunch (FRPL)

*Students receiving whole-school supports are a subset of the total students served.

Our Results







improved attendance



improved behavior



improved academics



were promoted (K-11)



graduated or received GED (grade 12)



school

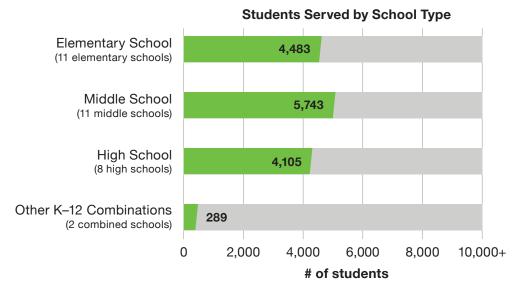
SOUTH CAROLINA



Our Reach

Students served by one CIS organization in this state.





Our Students

14,620

total students served

13,169

students receiving whole-school supports*

1,451

case-managed students

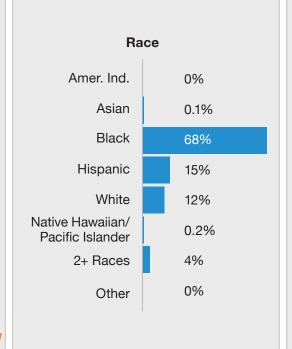
94%

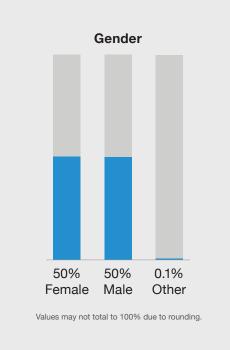
of case-managed students qualified for free or reduced-price lunch (FRPL)

*Students receiving whole-school supports are a subset of the total students served.



Case-managed student outcomes







80% improved attendance



95% improved behavior



89% improved academics



94% were promoted (K–11)



96% graduated or received GED (grade 12)



>99% stayed in school

TENNESSEE



Our Reach

Students served by two CIS organizations in this state.

Students Served by School Type Elementary School 5,134 (14 elementary schools) Middle School 4,389 (11 middle schools) High School 9,171 (25 high schools) Other K-12 Combinations 2,775 (7 combined schools) 0 3,000 6,000 9,000 12,000+ # of students

An additional 20 students were served by one college.

Our Students

21,489

total students served

19,778

students receiving whole-school supports*

case-managed students

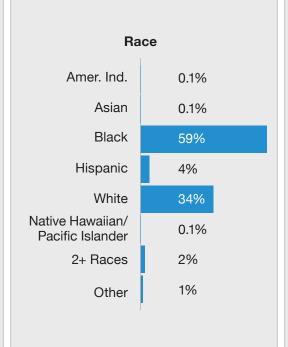
94%

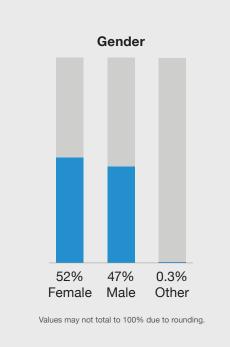
of case-managed students qualified for free or reduced-price lunch (FRPL)

*Students receiving whole-school supports are a subset of the total students served.



Case-managed student outcomes







improved attendance



improved behavior

**Fewer than 10 students with a goal in this area.



improved academics



were promoted (K-11)



graduated or received GED (grade 12)



school

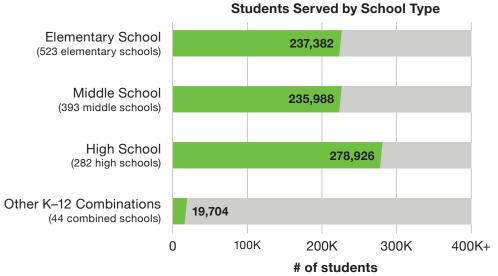
TEXAS



Our Reach

Students served by 29 CIS organizations in this state.





An additional 108,106 students were served by 10 Pre-K sites, 16 colleges, and 16 community-based sites.

Our Students

880,106 total students served

781,879

students receiving whole-school supports*

98,227

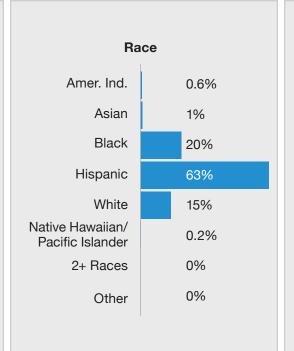
case-managed students

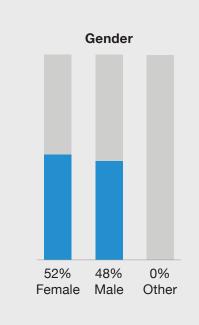
77%

of case-managed students qualified for free or reduced-price lunch (FRPL)

*Students receiving whole-school supports are a subset of the total students served.

Our Results







76% improved attendance



82% improved behavior



89% improved academics



97% were promoted (K–11)



95% graduated or received GED (grade 12)



>99% stayed in school

VIRGINIA



Our Reach

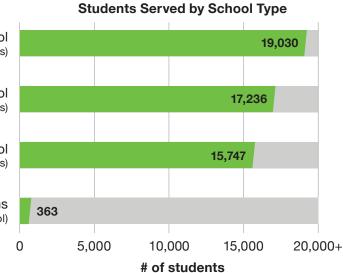
Students served by seven CIS organizations in this state.

Elementary School
(50 elementary schools)

Middle School
(27 middle schools)

High School
(21 high schools)

Other K-12 Combinations
(1 combined school)



An additional 253 students were served at one Pre-K site.

Our Students

52,629

total students served

48,516

students receiving whole-school supports*

4,113

case-managed students

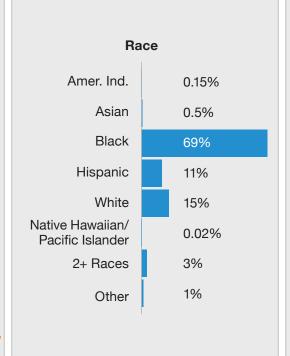
93%

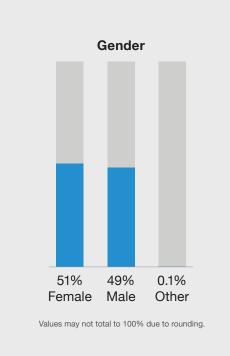
of case-managed students qualified for free or reduced-price lunch (FRPL)

*Students receiving whole-school supports are a subset of the total students served.



Case-managed student outcomes







65% improved attendance



97% improved behavior



81% improved academics



96% were promoted (K–11)



87% graduated or received GED (grade 12)



>99% stayed in school

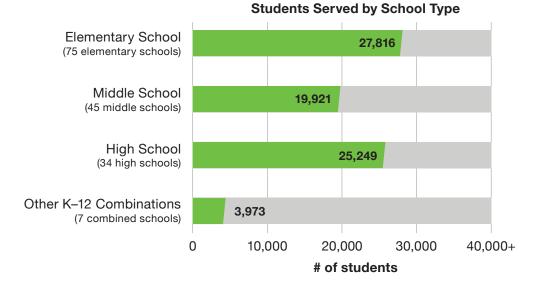
WASHINGTON



Our Reach

Students served by 12 CIS organizations in this state.





Our Students

76,959 total students served

73,501

students receiving whole-school supports*

3,458

case-managed students

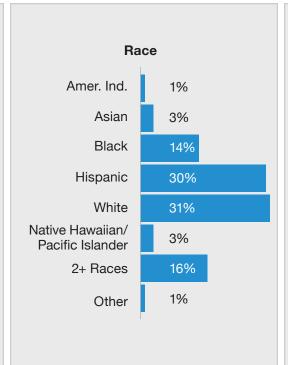
91%

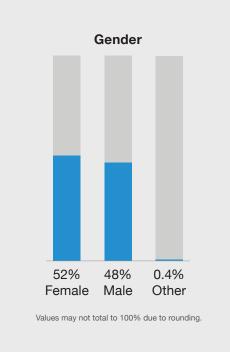
of case-managed students qualified for free or reduced-price lunch (FRPL)

*Students receiving whole-school supports are a subset of the total students served.



Case-managed student outcomes







improved attendance



improved behavior



improved academics



were promoted (K-11)



graduated or received GED (grade 12)



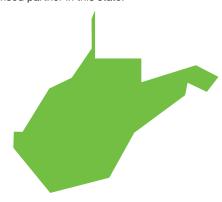
school

WEST VIRGINIA

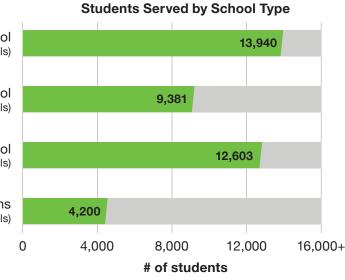


Our Reach

Students served by one CIS organization and one licensed partner in this state.







Our Students

40,124

total students served

36,798

students receiving whole-school supports*

3,326

case-managed students

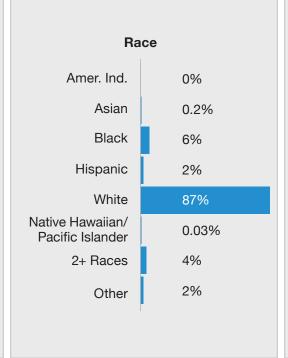
95%

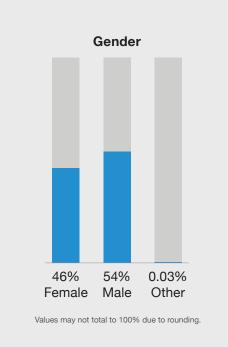
of case-managed students qualified for free or reduced-price lunch (FRPL)

*Students receiving whole-school supports are a subset of the total students served.

Our Results

Case-managed student outcomes







/6% improved attendance



95% improved behavior



78% improved academics



89% were promoted (K–11)



90% graduated or received GED (grade 12)



>99% stayed in school

